

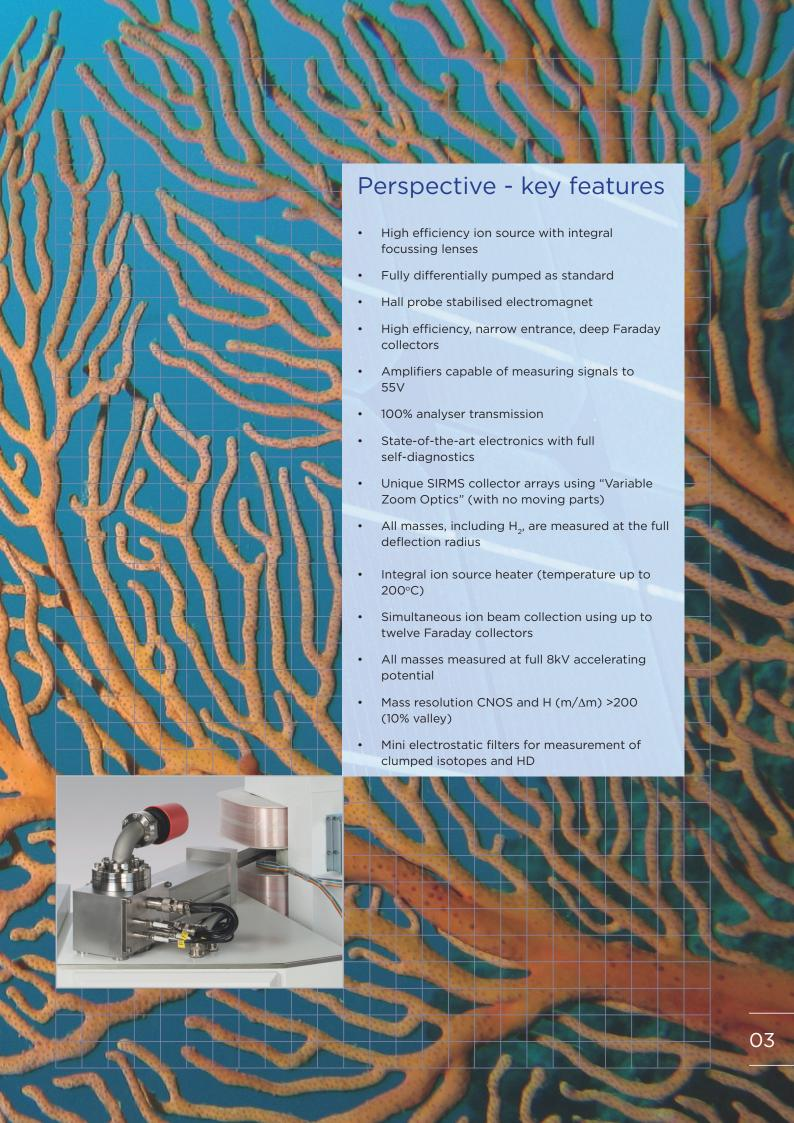
Isotope Ratio Mass Spectrometry





The Nu Instruments Perspective geometry forms the basis for two state of the art IRMS instruments. Designed for flexibility, high performance and reliability, it has the ability to achieve precise measurements from the smallest sample.

The Perspective with its standard collector block sets a new benchmark in performance for routine stable isotope ratio applications for the measurement of carbon, nitrogen, oxygen, sulphur and hydrogen. The addition of the IS collector block, transforms the instrument into the Perspective IS, which has the capability to analyse clumped isotopes with exceptional sensitivity and linearity.




Stable Isotope Ratio MS





## Mass Spectrometer

The Perspective is an extended geometry magnetic sector isotope ratio mass spectrometer, incorporating a high efficiency electron impact ion source, unique Zoom Optics, and up to 12 fixed narrow collectors. The Perspective can be interfaced with the Nu Instruments Dual Inlet system and Nu Carb sample preparation systems for precise isotopic analysis of gases and carbonates. Running of samples is automated using flexible, user friendly software.





#### The Ion Source

The Perspective Ion source runs at 8kV acceleration potential for all masses. Integral bidirectional lenses, focussing in both the vertical and horizontal planes ensures 100% transmission of ions through the analyser.

The ion source is exceptionally linear over the full dynamic range of the instrument and also has a low (<10 ppm/nA) and stable (<0.03 ppm/nA/hour)  $H_3^+$  formation, which is essential for precise D/H analysis. The integral source heater ensures that the lowest background is achieved. All ion source parameters are computer controlled, with the functionality to save and retrieve the tuning parameters for each sample gas and isotope ratio to be measured.

## The Analyser

The Perspective has a large variable mass dispersion (up to 600mm) which creates excellent peak shapes, unparallelled mass resolution and high abundance sensitivity.

Exceptional stability is provided by a Hall probe controlled electromagnet which allows for peak jumping via magnetic field switching with accurate control of the magnetic field.

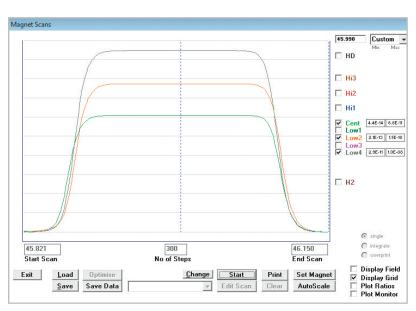
## **Optimised Collector Geometry**

## The Collectors

The Perspective has a unique optimised collector geometry. Instead of using a universal triple collector, the Perspective uses the variable zoom optics technology to alter the dispersion of the IRMS electronically so that the ion beams are aligned to image simultaneously on fixed and narrow detectors for all masses. All isotopes are measured on the same collector array. High efficiency, narrow entrance and deep Faraday collectors, provide high resolution on all collectors. Collectors are connected directly to individual preamplifiers in an evacuated, temperature controlled housing for the highest signal stability.

## **Dual Inlet System**

The Dual Inlet system is located in a separate cabinet next to the Perspective, with the changeover block mounted close to the sample inlet valve on the ion source housing to minimise dead volume and gas path lengths. The dual inlet allows high precision measurements of a sample gas against a reference gas. Sample gas can be introduced into the dual inlet directly or via a sample preparation device such as the NuCarb.



Peak shape for CO<sub>2</sub>ion beams at 44, 45 and 46 amu

## No Inter-sample Changeover Memory Effects

Any sample preparation system that is designed to sequentially analyse samples with variable isotopic composition has the potential to exhibit memory effects. However, the unique design of the Perspective's Dual Inlet changeover valve ensures that there are negligible source/changeover valve mixing effects when switching between samples, with sample switching times as low as 4 seconds.



## Sample Preparation

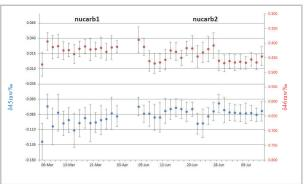
## Nu Carb Carbonate Device

The Nu Carb is a compact bench-top dual inlet carbonate device that offers high precision  $\delta^{13}C$  and  $\delta^{18}O$  isotope ratio determinations on small carbonate samples. It can be interfaced with the high sensitivity high resolution Perspective isotope ratio mass spectrometer.

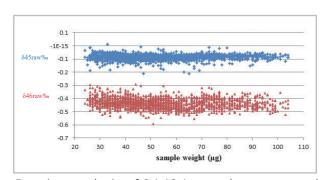
#### Features of the NuCarb include:

- 50 individual sample vials capacity
- Average sample analysis time of 32 minutes
- Motor driven syringe (1-250 $\mu$ l) for precise acid delivery to sample vials
- Slow pump mechanism that eliminates sample disturbance during pump out
- Optical vial detection system
- Optional automated reference gas refill system
- Reservoir capacity of 40ml  $H_3PO_4$  (enough acid for 400 samples if 100 $\mu$ l of acid is used per sample)
- 250ml of LN<sub>2</sub> per sample
- All internal parts held at 70°C
- Bench top, located on dual inlet bench





Long term reproducibility of nucarb batch analysis

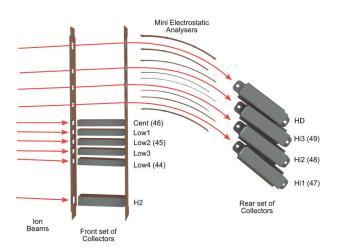


Routine analysis of 24-104µg carbonate samples

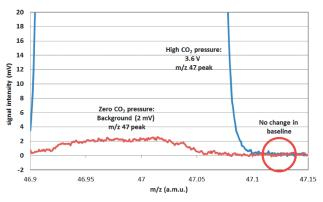
## **External Sample Stastistics**

	No of analysis		Ισ ‰	δ46raw ‰	Ισ ‰	rej.
nucarb -I	570	-0.10	0.03	-0.42	0.03	3
nucarb -2	1009	-0.08	0.02	-0.44	0.04	9
Total	1579					12

## Clumped Isotope Analysis



IS - Faraday collector block. CO<sub>2</sub> collector configuration marked (mass 44 - 49)



Perspective IS mass 47 peak shapes with a high pressure of  $CO_2$  (80 nA mass 44 signal) and without  $CO_2$  (0.01 nA mass 44 signal).



Nu Carb with dual inlet and cryo-cooled adsorbent trap

For the study of clumped isotopes, the Perspective is available with an optional "IS" collector configuration. The IS collector block includes 3 small electrostatic analysers ("mini ESAs") placed in front of the 3 high mass collectors (masses 47, 48 and 49 for CO<sub>2</sub>).

### IS Collector Block

For accurate measurement of clumped isotopes the IS collector block has been designed to remove the well known pressure baseline effect. The pressure baseline effect is observed as a negative shift in the baseline value of the mass 47 peak that is dependent on sample gas pressure. Utilising the mini ESAs positioned on Hi1, Hi2, Hi3 and HD collectors the Perspective yields no pressure baseline effect and considerably simplifies the analysis method.

## Nu Carb Adsorbent Trap

An automated solution for clumped isotope analysis is available with the Nu Carb carbonate device, allowing precise and accurate measurements of small carbonate samples. An automated cryo-cooled adsorbent trap has been developed to purify the  $\mathrm{CO}_2$  produced by the Nu Carb and eliminate any contaminants. This technique allows minimal wastage of sample gas and maximum statistical counting time.



## Beam Balancing

The Perspective IS uses a patented (GB 2520543, DE 102015000623) beam balancing technique. Throughout the analysis routine, the sample and reference signals are monitored and adjusted so that a user-set major beam current is maintained. The benefits of the beam balancing technique combine to allow much shorter analysis times.

80.3nA		٠						
80.0nA	in death		e Linguistation	1.44	·	. 1	المراج شارا	5
				• • •	٠			
79.7nA				•				
					٠,			

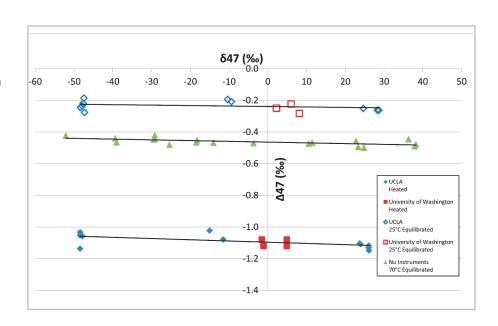
Sample (red) and reference (blue) signals during a clumped isotope analysis routine

Data for 1 block of 20 ref/sam cycles					
ISE	With balancing	Without balancing			
δ45raw ‰	0.001	0.001			
δ46raw ‰	0.002	0.003			
δ47raw ‰	0.012	0.017			
δ48raw ‰	0.047	0.062			

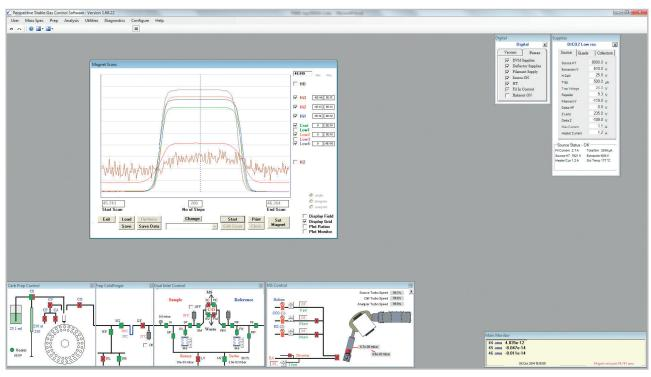
Typical ISE for 4 blocks of 20 ref/sam cycles (with balancing)					
Mass 44 beam size	20nA	50nA	80nA		
δ45raw ‰	0.001	0.001	0.001		
δ46raw ‰	0.002	0.002	0.002		
δ47raw ‰	0.012	0.009	0.007		
δ48raw ‰	0.062	0.032	0.025		

# Clumped sample analysis

- Fast analysis time (circa70 minutes for 4 blocks)
- High precision (typical SE for  $\Delta 47 < 0.010$  %)
- No appreciable slopes for  $\delta 47$  versus  $\Delta 47$  for heated and unheated gases
- Measured values not dependant on filament used



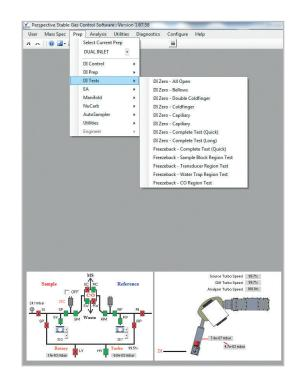
## Nu Stable Software for Instrument Control



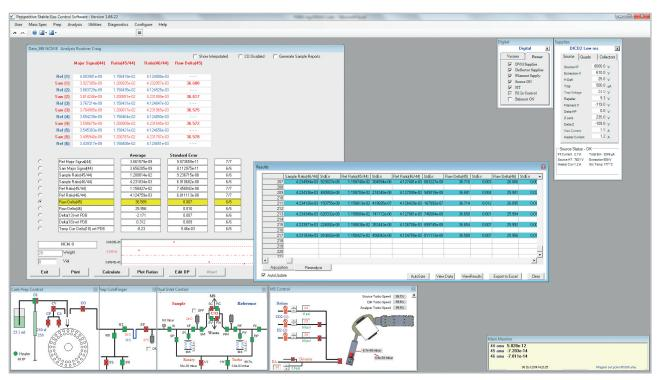
Quality control is provided with factory defined tests that indicate the system is ready for analysis.

The Nu Stable software provides a comprehensive integration of the functionality required to achieve results with the instrument, presented in a simple to use user interface.

The software provides intuitive control of all commonly used instrument parameters and libraries of settings allowing simple prep switching and configuration.



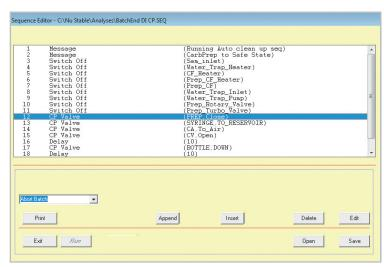




The software performs fully automated data acquisition with the capability of multitasking sample preparation and data acquisitions to achieve the maximum throughput from your instrument. Data Acquisitions are performed from methods created in the simple editor.

The Windows based software is fully compatible with the Windows 10 32 bit and 64 bit operating systems.

Remote support is available for the instrument and diagnostic log files can be enabled to help pinpoint any unusual instrumentation behaviour.



Methods can be extended to provide custom control of any instrument component by developing user editable sequences, defined using the simple, full featured sequence language.

## **Innovators** in **Mass Spectrometry**



#### **Isotope Ratio Mass Spectrometry**











#### **Nu Instruments Limited**

Corporate Headquarters Unit 74, Clywedog Road South, Wrexham Industrial Estate, Wrexham. LL13 9XS - UK.

Tel: +44 (0)1978 661304 nu.info@ametek.com

Innovators in Mass Spectrometry. We deliver cutting-edge science and technology solutions, and offer our customers unparalleled support and maintenance service through the comprehensive AMECARE program.

#### **Corporate Headquarters**

Nu Instruments UK

#### **Regional Contacts**

Nu Instruments Europe Nu Instruments Americas Nu Instruments Asia

- nu.sales@ametek.com
- nu.europe-sales@ametek.com
- nu.americas-sales@ametek.com
- nu.asia-sales@ametek.com

visit us online: www.nu-ins.com

